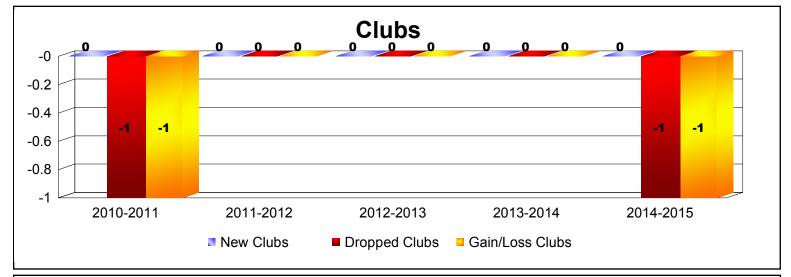
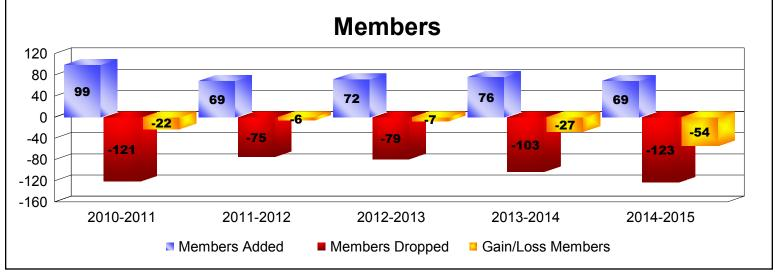
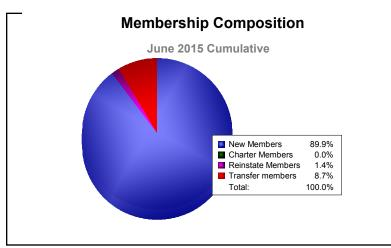
District 1 CS

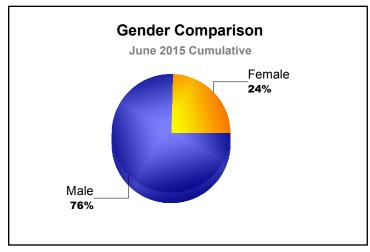
As of June 2015 Cumulative

| Year | New Clubs | Dropped Clubs | Gain/ Loss Clubs | New Members | Charter Members | Reinstate Members | Transfer Members | Total Member Added | Total Members Dropped | Gain/ Loss Members |
|-----------|--------------|------------------|------------------------|----------------|--------------------|----------------------|---------------------|--------------------------|-----------------------------|--------------------------|
| 2010-2011 | 0 | -1 | -1 | 94 | 0 | 3 | 2 | 99 | -121 | -22 |
| 2011-2012 | 0 | 0 | 0 | 64 | 0 | 3 | 2 | 69 | -75 | -6 |
| 2012-2013 | 0 | 0 | 0 | 69 | 0 | 0 | 3 | 72 | -79 | -7 |
| 2013-2014 | 0 | 0 | 0 | 74 | 0 | 2 | 0 | 76 | -103 | -27 |
| 2014-2015 | 0 | -1 | -1 | 62 | 0 | 1 | 6 | 69 | -123 | -54 |
| Average | 0 | 0 | 0 | 73 | 0 | 2 | 3 | 77 | -100 | -23 |









MBR0065 Page 1 of 1 7/23/2015 9:11:40AM